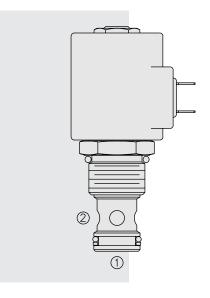
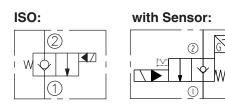
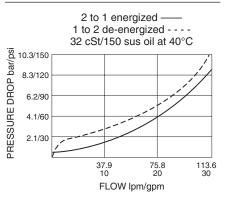
SV12-20 Poppet, 2-Way, Normally Closed



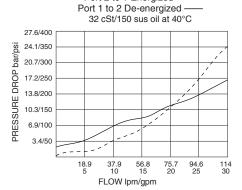
SYMBOLS



PERFORMANCE (Cartridge Only)



SV12-20 with Sensor Port 2 to 1 Energized - - - -



DESCRIPTION

A solenoid-operated, 2-way, normally closed, poppet-type, screw-in hydraulic cartridge valve, designed to function as a load holding or blocking valve in applications requiring low internal leakage.

OPERATION

When de-energized, the **SV12-20** acts as a check valve, allowing flow to pass from 1 to 2, while blocking flow in the reverse direction.

When energized, the poppet lifts to open the 2 to 1 flow path. In this mode, flow from 1 to 2 is severely restricted. If this path is required, see model SV12-22, page 1.045.1.

Operation of Manual Override Option: To override, push button in, twist counterclockwise 180° and release. In this position, the valve will remain open. To return to normal operation, push button in, twist clockwise 180° and release. Override will be detented in this position.

FEATURES

- Continuous-duty rated solenoid.
- Manual override option.
 - Unitized, molded coil design.
- Cost effective cavity.
- Efficient wet-armature construction.
- Cartridges are voltage interchangeable.

Optional coil voltages and terminations.

• Optional waterproof E-Coils rated up to IP69K.

• Hardened seat for long life and low leakage.

RATINGS

Operating Pressure: 240 bar (3500 psi)

Proof Pressure: 345 bar (5000 psi)

Flow: 30 gpm (114 lpm); see performance chart

Internal Leakage: 0.15 cc/minute (3 drops/minute) max. at 240 bar (3500 psi) Temperature: -40 to 120°C with standard Buna seals

Coil Duty Rating: Continuous from 85% to 115% of nominal voltage

Response Time: First indication of change of state with 100% voltage supplied at 80% of nominal flow rating: Energized: 40 msec.; De-energized: 80 msec.

Initial Coil Current Draw at 20°C: Standard Coil: 1.67 amps at 12 VDC;

- 0.18 amps at 115 VAC (full wave rectified);
- E-Coil: 1.7 amps at 12 VDC; 0.85 amps at 24 VDC

Minimum Pull-in Voltage: 85% of nominal at 240 bar (3500 psi)

Filtration: See page 9.010.1

Fluids: Mineral-based or synthetics with lubricating properties at viscosities of

7.4 to 420 cSt (50 to 2000 sus); See Temperature and Oil Viscosity, page 9.060.1

Installation: No restrictions; See page 9.020.1

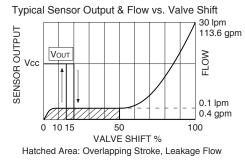
Cavity: VC12-2; See page 9.112.1

Cavity Tool: CT12-2XX; See page 8.600.1

Seal Kit: SK12-2X-T; See page 8.650.1

Coil Nut: Part No: 7004400;

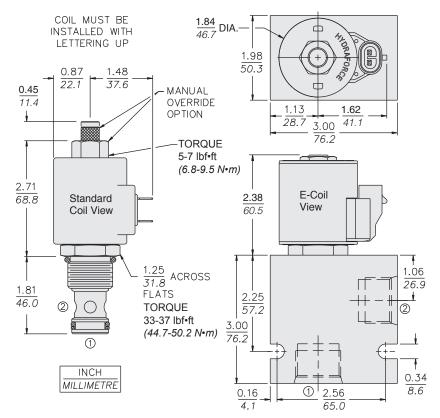
For E-coils manufactured prior to 1-1-04, see page 3.400.1 for coil nut info.

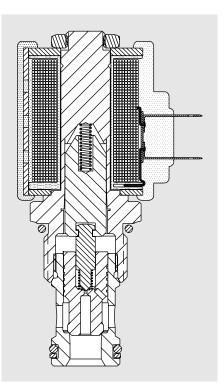




SV12-20

DIMENSIONS





Dimensions will differ significantly with Sensor Option; see page 3.010.1.

MATERIALS

- Cartridge: Weight: 0.33 kg. (0.72 lbs.); Weight with Sensor option: 0.58 kg. (1.27 lbs.); Steel with hardened work surfaces. Zincplated exposed surfaces. Buna N O-rings and polyester elastomer back-up standard.
- Standard Ported Body: Weight: 0.57 kg. (1.25 lbs.); Anodized high-strength 6061 T6 aluminum alloy, rated to 207 bar (3000 psi). Ductile iron bodies available; dimensions may differ. See page 8.012.1.
- **D-Coil:** Weight: 0.27 kg. (0.60 lbs.); Unitized thermoplastic encapsulated, Class H high temperature magnetwire. See page 3.200.1.
- E-Coil: Weight: 0.41 kg. (0.9 lbs.); Fully encapsulated with rugged external metal shell. Rated up to IP69K with integral connectors. See page 3.400.1.

TO ORDER

